www.global.ekfgroup.com

ENERGY KNOWLEDGE FUTURE

Product data sheet

Specifications





Switch disconnector/Changeover Switch

PowerSwitch EKF



IEC 60947-3:2020

Series name	PowerSwitch
Product type	Switch disconnectors
Rated voltage [Ue, V]	690 / 400
Frequency [Hz]	50 / 60
Poles	3P, 4P
Rated current [In, A], one way	40; 63; 80; 100; 125; 160; 200; 250; 315; 400; 500; 630; 1000; 1250; 1600; 2000; 2500; 3150
Rated current [In, A], two ways	40; 63; 80; 100; 125; 160; 200; 250; 315; 400; 500; 630; 1000; 1250; 1600; 2000; 2500; 3150
Network type	AC
Rated impulse withstand voltage [Uimp, kV]	6
Mechanical endurance, O-C cycles	300 - 1700
Electrical endurance, O-C cycles	100 - 300
Degree of protection	IP00
Operating temperatures [°C]	-5 + 50
Contact position indicator	Yes
Auxiliaries	External handle
Mounting support	DIN rail, mounting plate
Standard	IEC 60947-3:2020
Warranty period	7 years

www.global.ekfgroup.com

ENERGY KNOWLEDGE FUTURE

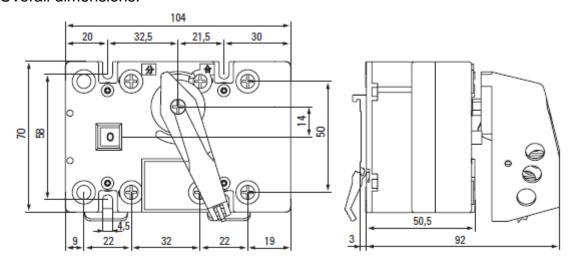


Figure 1a - Installation dimensions of switch disconnector PowerSwitch 63 A

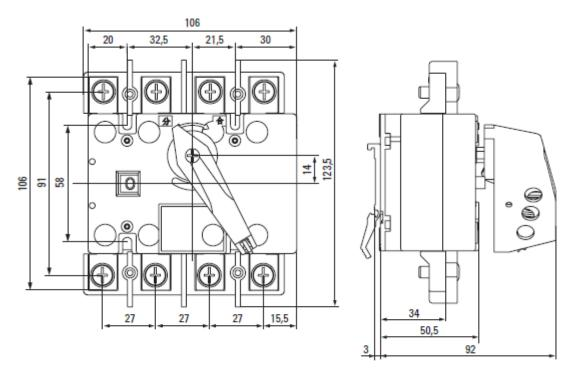


Figure 1b - Installation dimensions of switch disconnector PowerSwitch 100 A

www.global.ekfgroup.com

ENERGY KNOWLEDGE FUTURE

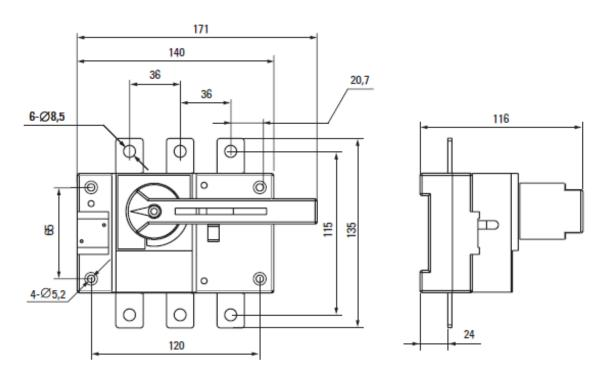


Figure 1a - Installation dimensions of three-pole switch disconnector PowerSwitch 160 A

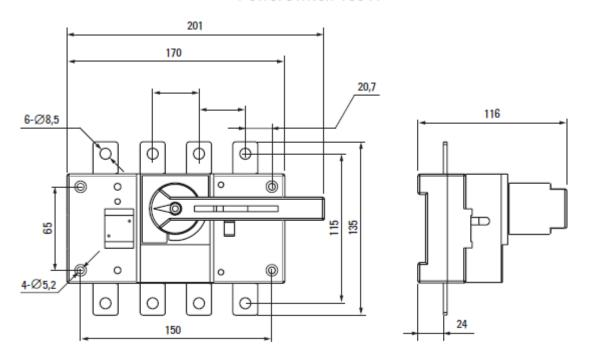


Figure 1b - Installation dimensions of four-pole switch disconnector PowerSwitch 160 A



www.global.ekfgroup.com

ENERGY KNOWLEDGE FUTURE

www.global.ekfgroup.com

ENERGY KNOWLEDGE FUTURE

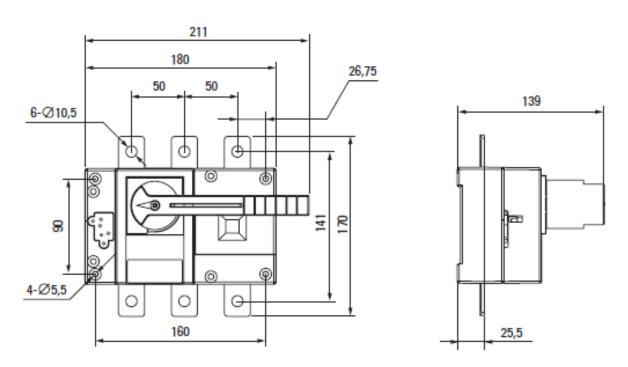


Figure 2a - Installation dimensions of three-pole switch disconnector PowerSwitch 250 A

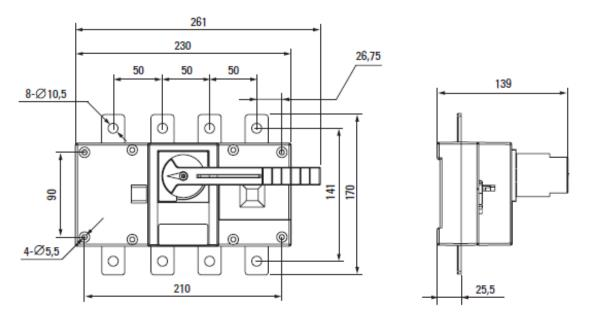
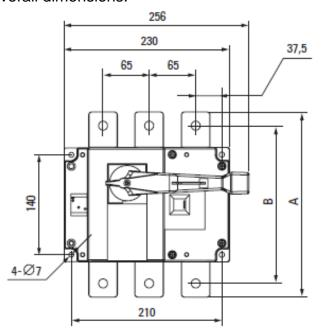


Figure 2b - Installation dimensions of four-pole switch disconnector PowerSwitch 250 A

www.global.ekfgroup.com

ENERGY KNOWLEDGE FUTURE



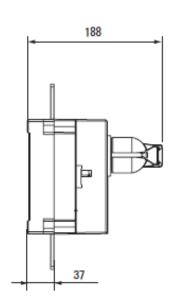
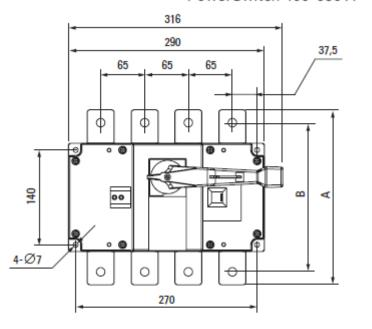


Figure 3a - Installation dimensions of three-pole switch disconnector PowerSwitch 400-630 A



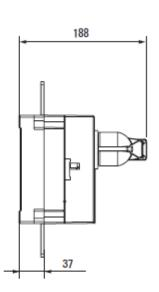


Figure 3b - Installation dimensions of three-pole switch disconnector PowerSwitch 400-630 A

Table 3 - Dimensions

Dimensions, mm	Α	В
PowerSwitch 400 A	241	208
PowerSwitch 630 A	258	220

www.global.ekfgroup.com

ENERGY KNOWLEDGE FUTURE

Overall dimensions:

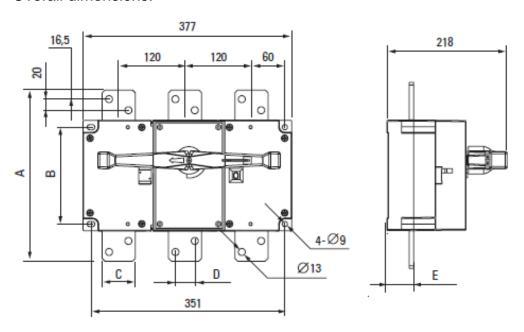


Figure 4a - Installation dimensions of three-pole switch disconnector PowerSwitch 1000-1600 A

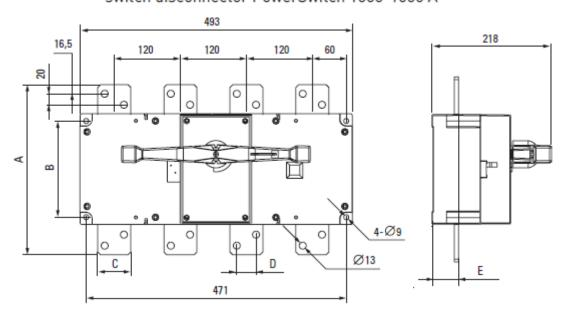


Figure 4b - Installation dimensions of four-pole switch disconnector PowerSwitch 1000-1600 A

Table 4a, 4b - Dimensions

Dimensions, mm	Α	В	С	D	Е
PowerSwitch 1000 A 3P	310	175	60	35	49
PowerSwitch 1250 A 3P	336	175	80	40	49
PowerSwitch 1600 A 3P	336	175	80	40	50

Dimensions,mm	Α	В	С	D	Е
PowerSwitch 1000 A 4P	310	175	60	35	48
PowerSwitch 1250 A 4P	336	175	80	40	48
PowerSwitch 1600 A 4P	336	175	80	40	49

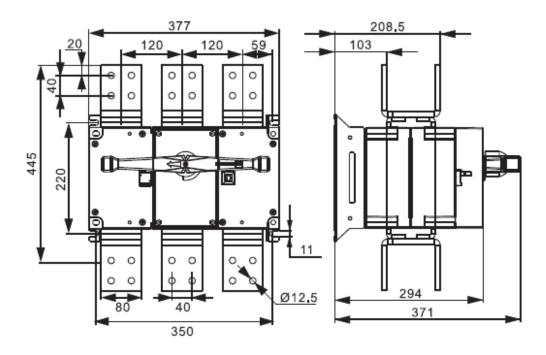


Figure 5a - Installation dimensions of three-pole switch disconnector PowerSwitch 2000-2500 A

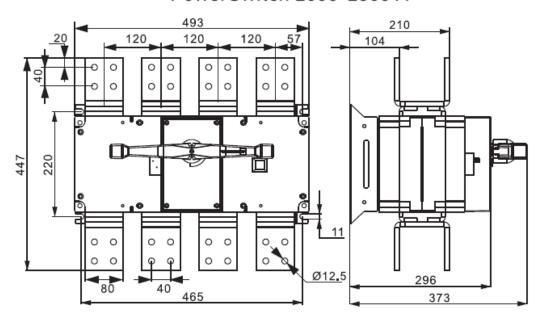


Figure 5b - Installation dimensions of four-pole switch disconnector PowerSwitch 2000-2500 A

www.global.ekfgroup.com

ENERGY KNOWLEDGE FUTURE

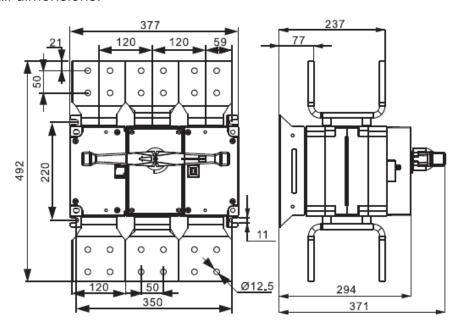


Figure 6a - Installation dimensions of three-pole switch disconnector PowerSwitch 3150

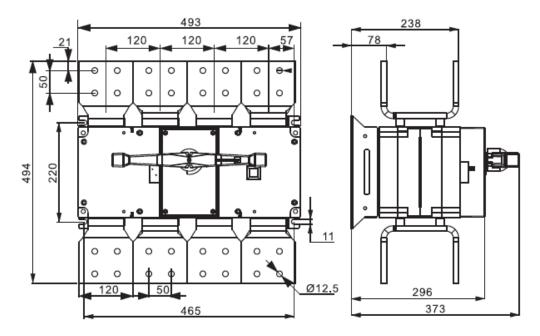


Figure 6b - Installation dimensions of four-pole switch disconnector PowerSwitch 3150 A

www.global.ekfgroup.com

ENERGY KNOWLEDGE FUTURE

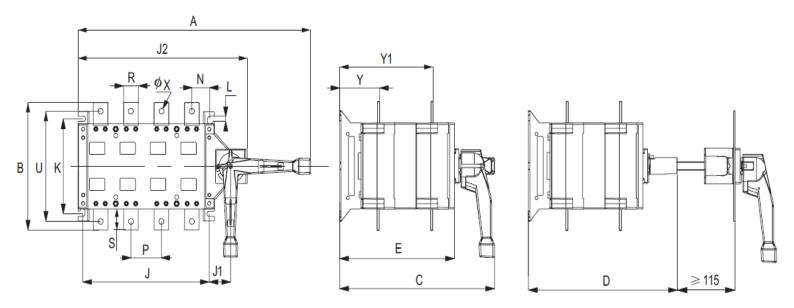


Figure 1- Installation dimensions of changeover switches 63 A - 630 A

Table 3 - Dimensions of changeover switches 63 A - 630 A

Specification	0ver	all di	mensi	ons												Installation dimensions		
In	Α	В	С	D	Е	J1	J2	N	Р	R	S	U	fX	Υ	Y1	J	K	L
100A - 160A/3	273	135	212	221	153	29	195	28	36	20	25	115	8,5	55	120	120	95	7
100A - 160A/4	303	135	212	221	153	29	225	22	36	20	25	115	8,5	55	120	150	95	7
200A-250A/3	345	170	251	250	182	30	235	33	50	25	30	140	11	64	144	160	116	9
200A-250A/4	395	170	251	250	182	30	285	33	50	25	30	140	11	64	144	210	116	9
400A/3	436	240	327	311	243	45	298	42	65	32	40	206	11	84	197	210	179	9,5
400A/4	496	240	327	311	243	45	358	38	65	32	40	206	11	84	197	270	179	9,5
630A/3	436	260	327	311	243	45	298	42	65	40	50	220	13	84	197	270	179	9,5
630A/4	496	260	327	311	243	45	358	38	65	40	50	220	13	84	197	270	179	9,5

www.global.ekfgroup.com

ENERGY KNOWLEDGE FUTURE

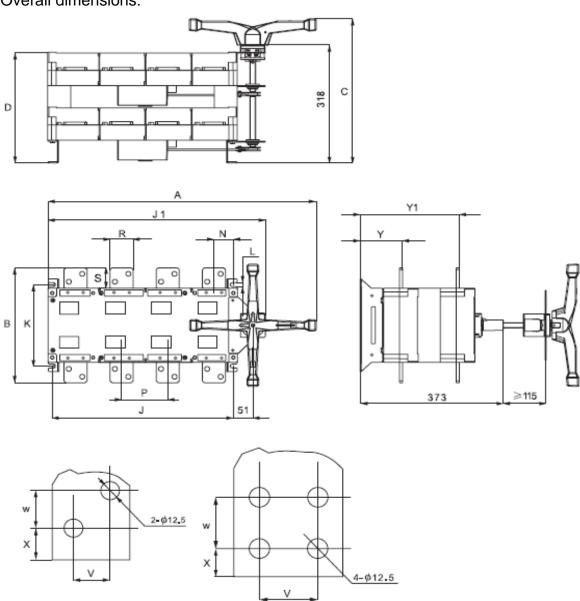


Figure 2 - Installation dimensions of changeover switches 1000 A - 1600 A

Table 4 - Dimensions of changeover switches 1000 A -1600 A

Specification	0ver	all dim	ensio	ns											Installation dimensions		
In	Α	В	С	D	J1	N	Р	R	S	٧	W	Х	Y	Y1	J	K	L
1000A/3	582	308	389	298	450	50,3	120	60	55	35	20	16,5	109	256,5	353	220	11
1000A/4	697	310	389	298	565	50,5	120	60	55	35	20	16,5	110	257,5	471	220	11
1250A/3	582	336	389	298	450	50,3	120	80	68	40	35	16	109	256,5	353	220	11
1250A/4	697	338	389	298	565	50,5	120	80	68	40	35	16	110	257,5	471	220	11
1600A/3	582	336	389	298	450	50,3	120	80	68	40	35	16	110	257,5	353	220	11
1600A/4	697	338	389	298	565	50,5	120	80	68	40	35	16	111	258,5	471	220	11

www.global.ekfgroup.com

ENERGY KNOWLEDGE FUTURE

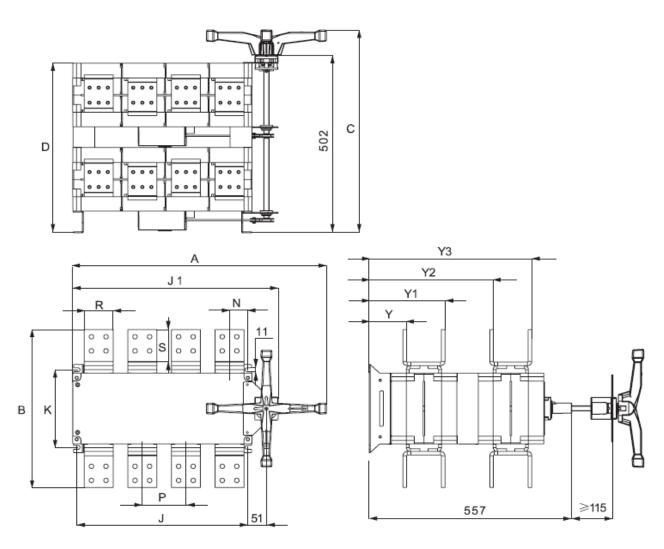


Figure 3 - Installation dimensions of changeover switches 2000 A - 2500 A

Table 5 - Dimensions of changeover switches 2000 A - 2500 A

Speci- fication							C	veral	l dime	ensior	ns						Installation dimensions	
In	Α	В	С	D	J1	N	Р	R	S	٧	W	Х	Υ	Y1	Y2	Y3	J	K
2000A/3	582	445	574	480	450	53,3	120	80	90	40	40	20	102	207,5	341	446,5	353	220
2000A/4	697	447	574	480	565	50,5	120	80	90	40	40	20	103	208,5	342	447,5	471	220
2500A/3	582	445	574	480	450	53,3	120	80	90	40	40	20	102	207,5	341	446,5	353	220
2500A/4	697	447	574	480	565	50,5	120	80	90	40	40	20	103	208,5	342	447,5	471	220

www.global.ekfgroup.com

ENERGY KNOWLEDGE FUTURE

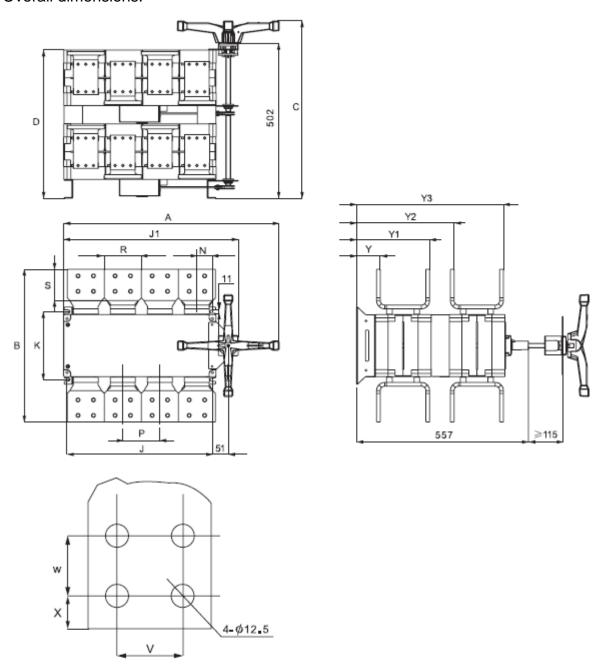


Figure 4 - Installation dimensions of changeover switches 3150 A

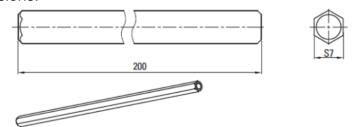
Table 6 - Dimensions of changeover switches 3150 A

Speci- fication	Overall dimensions																Installation dimensions	
In	Α	В	С	D	J1	N	Р	R	S	٧	W	Х	Υ	Y1	Y2	Y3	J	К
3150A/3	582	492	574	480	450	53,3	120	120	101	50	50	21	75,5	235,5	314,5	474,5	353	220
3150A/4	697	494	574	480	565	50,5	120	120	101	50	50	21	76,5	236,5	315,5	475,5	471	220

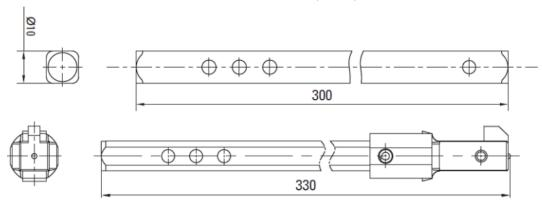


www.global.ekfgroup.com

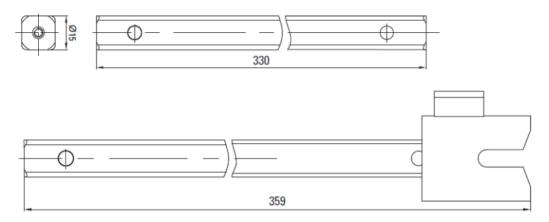
ENERGY KNOWLEDGE FUTURE



Overall dimensions of extension shaft of switch disconnector (63~100A)



Overall dimensions of extension shaft of switch disconnector (160~630A)



Overall dimensions of extension shaft of switch disconnector (800~3150A)

